

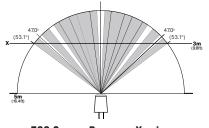


Technical features

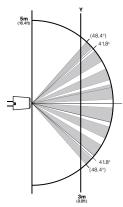
- Surface mounts horizontally, vertically, or at a 45° angle
- Sconvert existing lighting to motion activation
- Sreat for step-in vans, and other delivery truck applications
- ℅ Current limit of 10 Amps



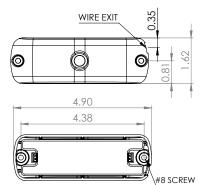
MOTION DETECTOR SENSOR



E22 Sensor Range on X axis



E22 Sensor Range on Y axis





Specifications

Dimensions:	4.9"L x 1.623"W x 0.732"H		
LEDs:	NA		
Voltage:	9 - 14V DC		
Current:	Max Current Draw 10Amps		
Connector:	9" Pigtail		
Mounting:	Surface mount		
Wire colors:	Red Wire:12V DC PowerBlack Wire:GroundWhite Wire:Output		

California Proposition 65

WARNING: This product can expose you to chemicals including lead, which is known to the State of California to cause cancer, birth defects or other reproductive barm

Part Numbers	Description	Std Pk	Connector
E22-XB00-1	Black Motion Sensor Control Unit	TBD	9" Pigtail
E22-XW00-1	White Motion Sensor Control Unit	TBD	9" Pigtail



